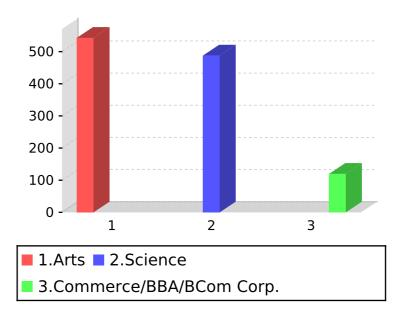


# A Report On Student Satisfaction Survey Exit Poll 2022-2023

#### **Students Profile**

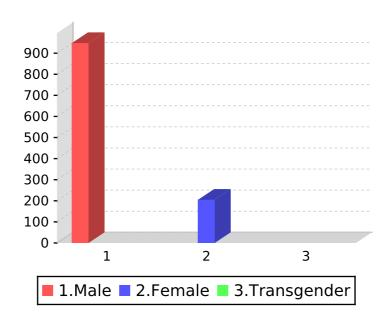
#### Programme of Study



	Votes Count	Vote (%)
1.Arts	543	47.18
2.Science	488	42.40
3.Commerce/BBA/BCom Corp.	120	10.43

# SHIFT I All Programs Students Profile

#### Gender



	Votes Count	Vote (%)
1.Male	948	82.22
2.Female	205	17.78
3.Transgender	0	0.00

#### Relevance of Syllabus under restructured curriculum

Quality and relevance of Major Core



	Votes Count	Vote (%)
1.Bad	14	1.75
2.Satisfactory	230	28.68
3.Good	378	47.13
4.Excellent	180	22.44

#### Relevance of Syllabus under restructured curriculum

Quality and relevance of Skill-Based Programme



	Votes Count	Vote (%)
1.Bad	26	3.25
2.Satisfactory	253	31.63
3.Good	368	46.00
4.Excellent	153	19.13

#### Relevance of Syllabus under restructured curriculum

Quality and relevance of Internship Programme



	Votes Count	Vote (%)
1.Bad	23	2.88
2.Satisfactory	219	27.38
3.Good	361	45.13
4.Excellent	197	24.63

#### **Teachers**

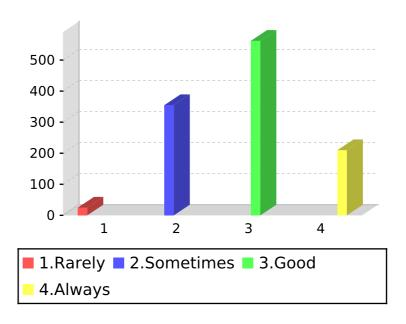
#### Quality of teaching in your subjects



	Votes Count	Vote (%)
1.Bad	30	2.60
2.Satisfactory	412	35.64
3.Good	441	38.15
4.Excellent	273	23.62

#### **Teachers**

#### Adherence to the syllabus by the teacher



	Votes Count	Vote (%)
1.Rarely	25	2.17
2.Sometimes	355	30.84
3.Good	562	48.83
4.Always	210	18.25

#### **Teachers**

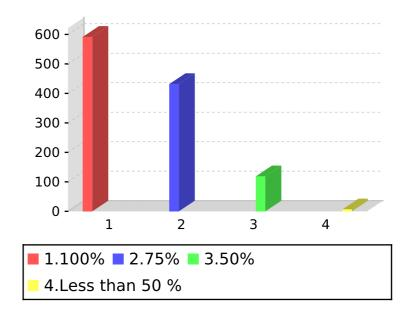
Academic guidance received from your department



	Votes Count	Vote (%)
1.Low	35	3.04
2.Satisfactory	398	34.58
3.Good	477	41.44
4.Excellent	242	21.03

#### **Testing Methods (Continuous Assessment Test)**

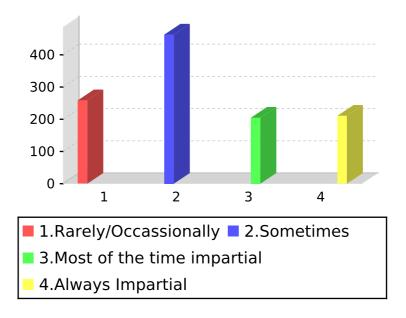
CIA Question papers cover the prescribed Syllabus



	Votes Count	Vote (%)
1.100%	592	51.48
2.75%	432	37.57
3.50%	119	10.35
4.Less than 50 %	7	0.61

#### **Testing Methods (Continuous Assessment Test)**

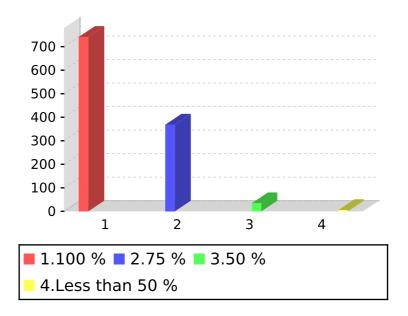
Impartiality in the evaluation of CIA answer papers



	Votes Count	Vote (%)
1.Rarely/Occassionally	259	22.78
2.Sometimes	463	40.72
3.Most of the time impartial	205	18.03
4.Always Impartial	211	18.56

#### **Testing Methods (Semester Examinations)**

Semester question papers cover all the units of the prescribed Syllabus



	Votes Count	Vote (%)
1.100 %	742	64.41
2.75 %	369	32.03
3.50 %	35	3.04
4.Less than 50 %	6	0.52

#### **Campus Placement**

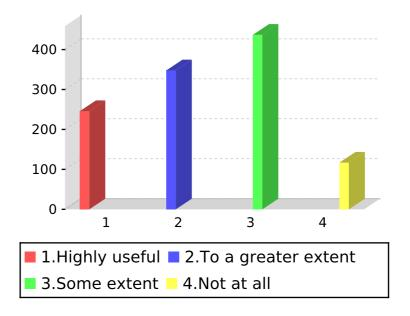
Campus Placement opportunities in the College are



	Votes Count	Vote (%)
1.Bad	180	15.69
2.Satisfactory	502	43.77
3.Good	350	30.51
4.Excellent	115	10.03

#### SHIFT I All Programs **Mentoring**

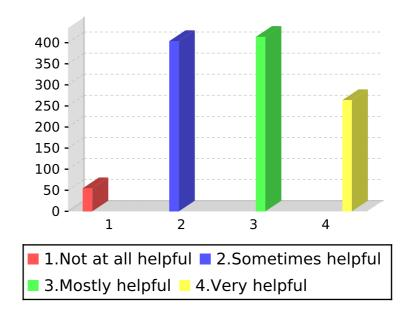
I am personally benefited by the Mentoring Programme



	Votes Count	Vote (%)
1.Highly useful	246	21.45
2.To a greater extent	348	30.34
3.Some extent	437	38.10
4.Not at all	117	10.20

#### **Services Rendered by Non-Teaching Staff**

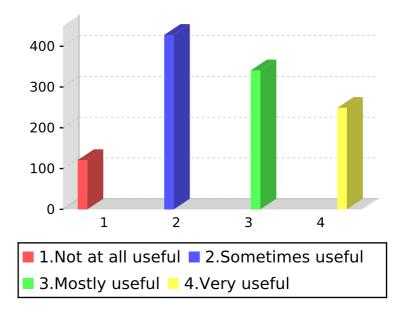
Helpfulness of non-teaching staff



	Votes Count	Vote (%)
1.Not at all helpful	55	4.84
2.Sometimes helpful	404	35.53
3.Mostly helpful	414	36.41
4.Very helpful	264	23.22

#### **Extension and Outreach Programme**

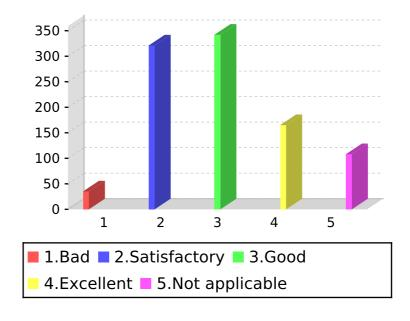
Usefulness of the extension programme (Outreach Programme)



	Votes Count	Vote (%)
1.Not at all useful	121	10.62
2.Sometimes useful	428	37.58
3.Mostly useful	341	29.94
4.Very useful	249	21.86

#### **Infrastructure of the Campus**

Laboratory facilities made available: (Only for Science Students)



	Votes Count	Vote (%)
1.Bad	35	3.61
2.Satisfactory	321	33.09
3.Good	342	35.26
4.Excellent	165	17.01
5.Not applicable	108	11.13

#### **Infrastructure of the Campus**

Library facilities made available:



	Votes Count	Vote (%)
1.Bad	10	0.95
2.Satisfactory	283	26.77
3.Good	421	39.83
4.Excellent	344	32.54

#### **Infrastructure of the Campus**

#### Class rooms made available:



	Votes Count	Vote (%)
1.Bad	26	2.45
2.Satisfactory	300	28.30
3.Good	457	43.11
4.Excellent	277	26.13

#### **Infrastructure of the Campus**

#### Computer facilities made available:



	Votes Count	Vote (%)
1.Bad	38	3.60
2.Satisfactory	327	31.00
3.Good	431	40.85
4.Excellent	259	24.55

#### **Infrastructure of the Campus**

#### Cleanliness of the Campus



	Votes Count	Vote (%)
1.Bad	5	0.47
2.Satisfactory	244	22.98
3.Good	438	41.24
4.Excellent	375	35.31

#### **Extra-Curricular Activities**

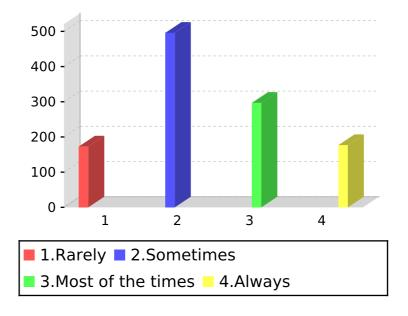
#### Sports facilities made available



	Votes Count	Vote (%)
1.Bad	73	6.38
2.Satisfactory	401	35.05
3.Good	442	38.64
4.Excellent	228	19.93

#### **Co-curricular Activities**

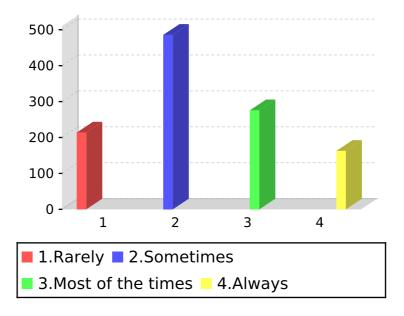
Election to the student council is conducted freely and fairly



	Votes Count	Vote (%)
1.Rarely	173	15.15
2.Sometimes	496	43.43
3.Most of the times	297	26.01
4.Always	177	15.50

#### **Co-curricular Activities**

#### Student Council represents all the students



	Votes Count	Vote (%)
1.Rarely	214	18.80
2.Sometimes	486	42.71
3.Most of the times	276	24.25
4.Always	163	14.32

#### **Co-curricular Activities**

#### Functioning of Departmental Association



	Votes Count	Vote (%)
1.Bad	66	5.78
2.Satisfactory	426	37.34
3.Good	412	36.11
4.Excellent	237	20.77

#### **Co-curricular Activities**

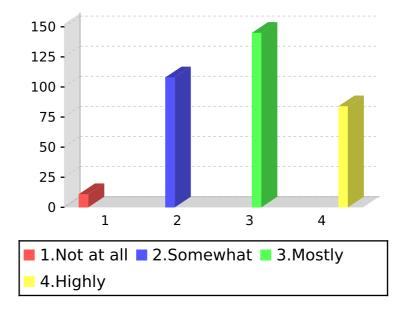
#### ONLINE STAFF EVALUATION PRACTICE



	Votes Count	Vote (%)
1.Bad	71	6.27
2.Satisfactory	462	40.81
3.Good	412	36.40
4.Excellent	187	16.52

#### **Usefulness of the PG Courese**

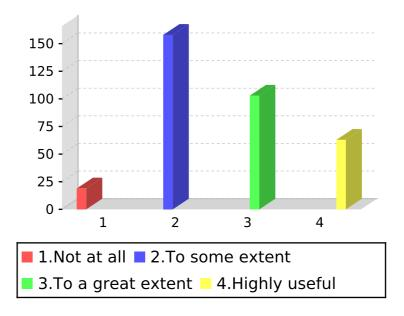
The syllabus of Courses is relevant and updated



	Votes Count	Vote (%)
1.Not at all	11	3.16
2.Somewhat	108	31.03
3.Mostly	145	41.67
4.Highly	84	24.14

#### **Usefulness of the PG Courese**

The contents of courses are designed to secure a job (Employability)



	Votes Count	Vote (%)
1.Not at all	19	5.54
2.To some extent	158	46.06
3.To a great extent	103	30.03
4.Highly useful	63	18.37

#### **Usefulness of the PG Courese**

Relevance of the courses in leading to research



	Votes Count	Vote (%)
1.Bad	6	1.74
2.Satisfactory	129	37.39
3.Good	142	41.16
4.Excellent	68	19.71

#### **Usefulness of the PG Courese**

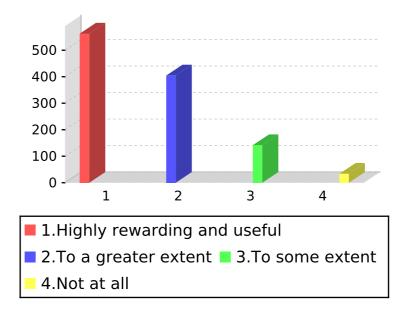
#### Quality of interdisciplinary course



	Votes Count	Vote (%)
1.Bad	8	2.30
2.Satisfactory	107	30.75
3.Good	161	46.26
4.Excellent	72	20.69

#### **Co-curricular Activities**

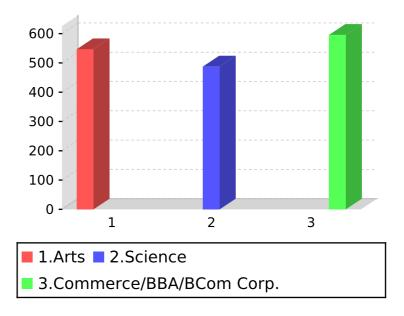
#### OVERALL EXPERIENCE AT LOYOLA COLLEGE



	Votes Count	Vote (%)
1.Highly rewarding and useful	563	49.21
2.To a greater extent	405	35.40
3.To some extent	142	12.41
4.Not at all	34	2.97

#### **Students Profile**

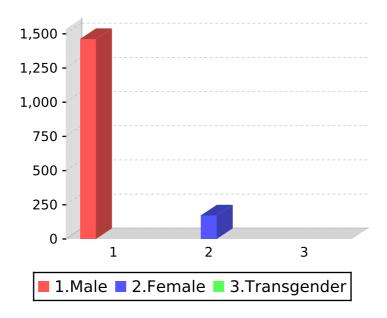
#### Programme of Study



	Votes Count	Vote (%)
1.Arts	547	33.54
2.Science	488	29.92
3.Commerce/BBA/BCom Corp.	596	36.54

# SHIFT II <u>All Programs</u> Students Profile

#### Gender



	Votes Count	Vote (%)
1.Male	1462	89.47
2.Female	172	10.53
3.Transgender	0	0.00

#### Relevance of Syllabus under restructured curriculum

Quality and relevance of Major Core



	Votes Count	Vote (%)
1.Bad	36	2.63
2.Satisfactory	478	34.92
3.Good	567	41.42
4.Excellent	288	21.04

#### Relevance of Syllabus under restructured curriculum

Quality and relevance of Skill-Based Programme



	Votes Count	Vote (%)
1.Bad	51	3.73
2.Satisfactory	505	36.89
3.Good	580	42.37
4.Excellent	233	17.02

#### Relevance of Syllabus under restructured curriculum

Quality and relevance of Internship Programme



	Votes Count	Vote (%)
1.Bad	54	3.95
2.Satisfactory	437	31.94
3.Good	565	41.30
4.Excellent	312	22.81

### **Teachers**

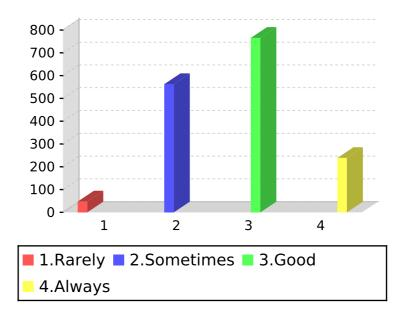
### Quality of teaching in your subjects



	Votes Count	Vote (%)
1.Bad	72	4.42
2.Satisfactory	644	39.56
3.Good	614	37.71
4.Excellent	298	18.30

### **Teachers**

#### Adherence to the syllabus by the teacher



	Votes Count	Vote (%)
1.Rarely	48	2.97
2.Sometimes	563	34.84
3.Good	766	47.40
4.Always	239	14.79

### **Teachers**

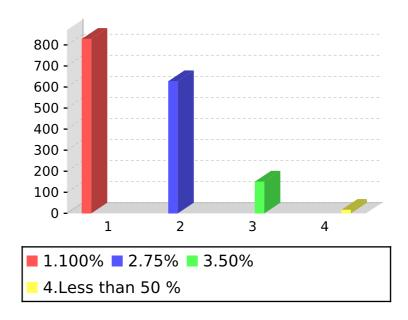
Academic guidance received from your department



	Votes Count	Vote (%)
1.Low	87	5.36
2.Satisfactory	603	37.15
3.Good	673	41.47
4.Excellent	260	16.02

#### **Testing Methods (Continuous Assessment Test)**

CIA Question papers cover the prescribed Syllabus



	Votes Count	Vote (%)
1.100%	829	51.02
2.75%	628	38.65
3.50%	151	9.29
4.Less than 50 %	17	1.05

#### **Testing Methods (Continuous Assessment Test)**

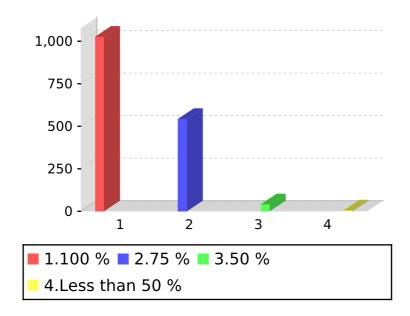
Impartiality in the evaluation of CIA answer papers



	Votes Count	Vote (%)
1.Rarely/Occassionally	340	21.16
2.Sometimes	752	46.80
3.Most of the time impartial	282	17.55
4.Always Impartial	233	14.50

### **Testing Methods (Semester Examinations)**

Semester question papers cover all the units of the prescribed Syllabus



	Votes Count	Vote (%)
1.100 %	1026	63.53
2.75 %	543	33.62
3.50 %	41	2.54
4.Less than 50 %	5	0.31

### **Campus Placement**

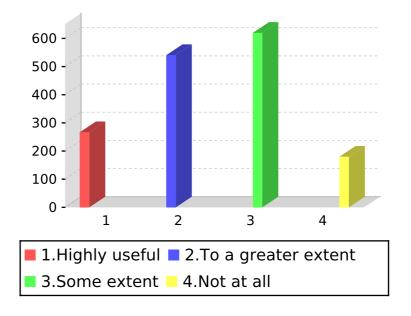
Campus Placement opportunities in the College are



	Votes Count	Vote (%)
1.Bad	282	17.49
2.Satisfactory	710	44.04
3.Good	425	26.36
4.Excellent	195	12.10

#### **Mentoring**

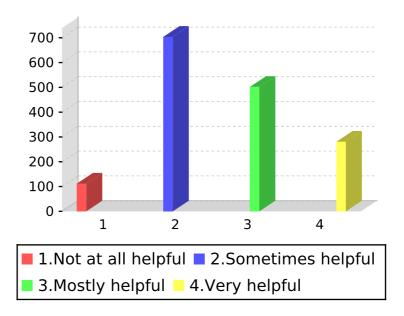
I am personally benefited by the Mentoring Programme



	Votes Count	Vote (%)
1.Highly useful	267	16.60
2.To a greater extent	541	33.64
3.Some extent	620	38.56
4.Not at all	180	11.19

### **Services Rendered by Non-Teaching Staff**

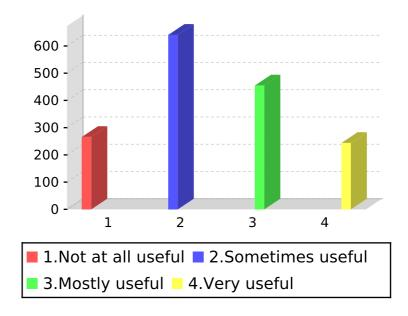
Helpfulness of non-teaching staff



	Votes Count	Vote (%)
1.Not at all helpful	112	7.00
2.Sometimes helpful	704	44.03
3.Mostly helpful	502	31.39
4.Very helpful	281	17.57

#### **Extension and Outreach Programme**

Usefulness of the extension programme (Outreach Programme)



	Votes Count	Vote (%)
1.Not at all useful	266	16.56
2.Sometimes useful	641	39.91
3.Mostly useful	455	28.33
4.Very useful	244	15.19

#### **Infrastructure of the Campus**

Laboratory facilities made available: (Only for Science Students)



	Votes Count	Vote (%)
1.Bad	72	5.48
2.Satisfactory	448	34.09
3.Good	354	26.94
4.Excellent	156	11.87
5.Not applicable	284	21.61

### **Infrastructure of the Campus**

Library facilities made available:



	Votes Count	Vote (%)
1.Bad	42	2.89
2.Satisfactory	490	33.75
3.Good	582	40.08
4.Excellent	338	23.28

### **Infrastructure of the Campus**

#### Class rooms made available:



	Votes Count	Vote (%)
1.Bad	93	6.45
2.Satisfactory	539	37.38
3.Good	518	35.92
4.Excellent	292	20.25

### **Infrastructure of the Campus**

#### Computer facilities made available:



	Votes Count	Vote (%)
1.Bad	106	7.43
2.Satisfactory	553	38.78
3.Good	505	35.41
4.Excellent	262	18.37

### **Infrastructure of the Campus**

#### Cleanliness of the Campus



	Votes Count	Vote (%)
1.Bad	46	3.20
2.Satisfactory	426	29.62
3.Good	555	38.60
4.Excellent	411	28.58

### **Extra-Curricular Activities**

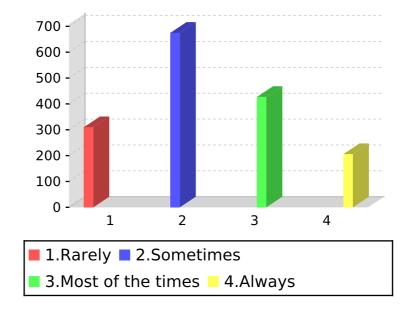
#### Sports facilities made available



	Votes Count	Vote (%)
1.Bad	189	11.70
2.Satisfactory	677	41.89
3.Good	514	31.81
4.Excellent	236	14.60

#### **Co-curricular Activities**

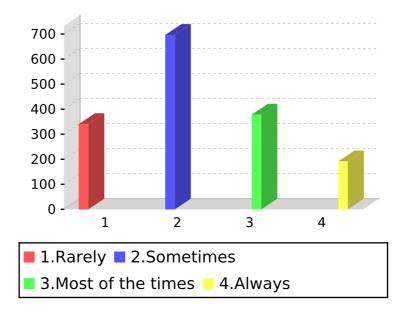
Election to the student council is conducted freely and fairly



	Votes Count	Vote (%)
1.Rarely	310	19.16
2.Sometimes	675	41.72
3.Most of the times	427	26.39
4.Always	206	12.73

### **Co-curricular Activities**

#### Student Council represents all the students



	Votes Count	Vote (%)
1.Rarely	341	21.19
2.Sometimes	697	43.32
3.Most of the times	379	23.56
4.Always	192	11.93

### **Co-curricular Activities**

#### Functioning of Departmental Association



	Votes Count	Vote (%)
1.Bad	160	9.97
2.Satisfactory	667	41.56
3.Good	539	33.58
4.Excellent	239	14.89

### **Co-curricular Activities**

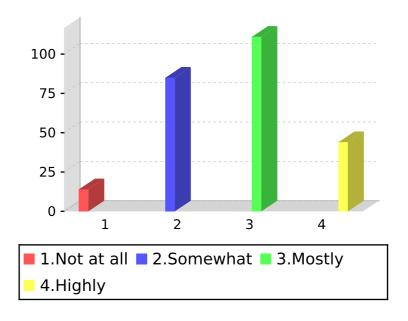
#### ONLINE STAFF EVALUATION PRACTICE



	Votes Count	Vote (%)
1.Bad	125	7.80
2.Satisfactory	701	43.73
3.Good	541	33.75
4.Excellent	236	14.72

### **Usefulness of the PG Courese**

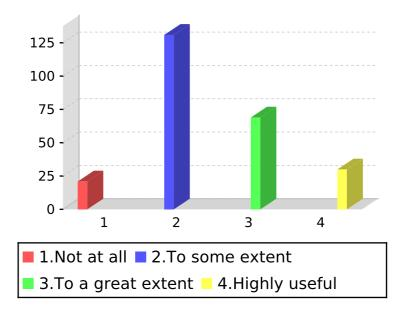
The syllabus of Courses is relevant and updated



	Votes Count	Vote (%)
1.Not at all	14	5.51
2.Somewhat	85	33.46
3.Mostly	111	43.70
4.Highly	44	17.32

#### **Usefulness of the PG Courese**

The contents of courses are designed to secure a job (Employability)



	Votes Count	Vote (%)
1.Not at all	21	8.37
2.To some extent	131	52.19
3.To a great extent	69	27.49
4.Highly useful	30	11.95

### **Usefulness of the PG Courese**

Relevance of the courses in leading to research



	Votes Count	Vote (%)
1.Bad	10	3.98
2.Satisfactory	110	43.82
3.Good	99	39.44
4.Excellent	32	12.75

### **Usefulness of the PG Courese**

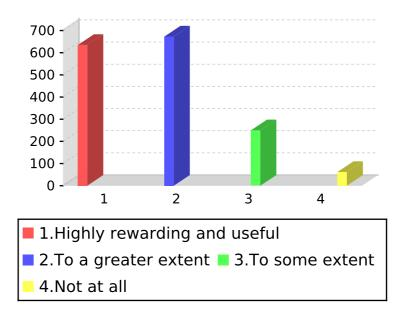
#### Quality of interdisciplinary course



	Votes Count	Vote (%)
1.Bad	7	2.77
2.Satisfactory	98	38.74
3.Good	109	43.08
4.Excellent	39	15.42

#### **Co-curricular Activities**

#### OVERALL EXPERIENCE AT LOYOLA COLLEGE



	Votes Count	Vote (%)
1.Highly rewarding and useful	635	39.22
2.To a greater extent	673	41.57
3.To some extent	250	15.44
4.Not at all	62	3.83